Essential Question: What factors effect evolution?

Name _____ Grade 3

Title: Time Capsule Design Brief

Background: As time goes by everything changes. Look around you. Everything changes over time; nature, animals, our community, even you.

Design Challenge: You will need to complete a KWL chart about what you know about changes and how you think things change over time. Your team needs to design a time capsule that will be buried outside. It will need to withstand various weather elements as well as the weight and characteristics of soil.

Criteria: Your team must create a capsule that...

- is smaller than 3"x3"x3"
- $\boldsymbol{\diamond}$ is able to hold the contents you choose
- is able to keep the contents you choose dry
- * is able to keep the contents you choose in its original condition (not smashed, bent, broken, or rotted)
- contains something that is meaningful to your group from the past, something meaningful to the group from the present, and something that you think will be meaningful to your group in the future.

cotton	construction paper	bags
balloons	cardboard tubes	plastic bottles
styrofoam	cardboard	glue
egg cartons	craft sticks	ruler
tape	glue	other supplies provided by management

Resources:



Guided Portfolio—1

Group Members and role: _____

What is the challenge? State the problem/task in your own words.





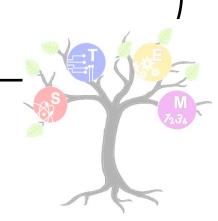
Guided Portfolio—2

Brainstorm solutions.

Draw a blueprint of your solution.

Guided Portfolio—3

PCSD STEM "Innovating Me" Grade 3: Me and my future



1111



Create the solution you think is best.

Keep notes below about the problems you have and how you solve them.

Problem	Solution
	M Z23A




Guided Portfolio—4 Test your solution.

1. Did your group create a capsule that is smaller than 3"×3"×3"?	YES	NO
2. Did your group create a capsule that is able to hold the contents you chose?	YES	NO
3. Did your group create a capsule that is able to keep the contents you chose dry?	YES	NO
4. Did your group create a capsule that is able to keep the contents you chose in its original		
condition (not smashed, bent, broken, or rotted)?	YES	NO
5. Did your group create a capsule that contains something that is meaningful to your group from		
the past, something meaningful to the group from the present, and something that you think		
will be meaningful to your group in the future?	YES	NO



Brainstorm solutions.

Draw blueprints of any changes that your group makes and any ways that your group can improve your design.






Was it the best solution? Would one of your other ideas have been better? Why or why not?

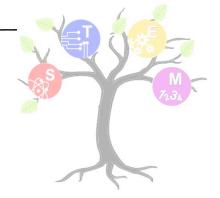
What would you have done differently?

Could you add to it to make it better? What would you add to it?



Evaluate Time Capsule Design Brief

Write a paragraph that explains your choices. Make sure that you have a topic and summary sentence.



Attach a photograph of your final project here. If you do not have a photograph, draw a picture of your final project.

How would you make your project better? Draw a picture showing how it would look after you have made changes to it.

KWL: Artifacts

What we <u>K</u> NOW.	What we <u>W</u> ANT to know.	What we <u>L</u> EARNED
		AS M
		7234